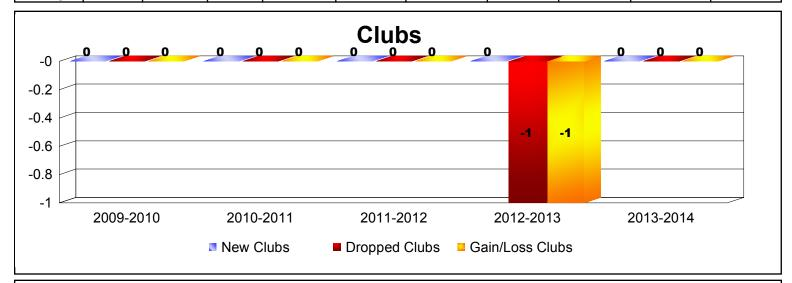
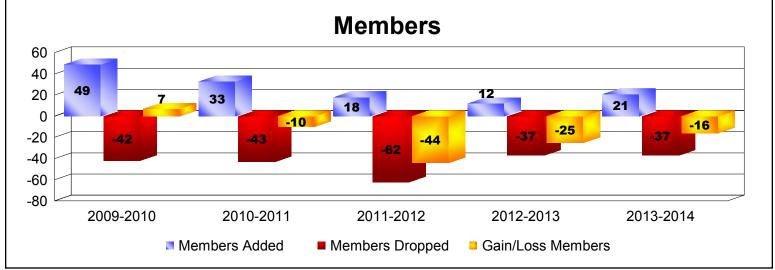
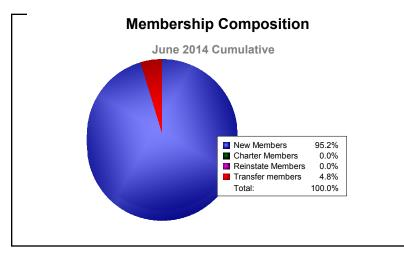
District 19 F IDAHO

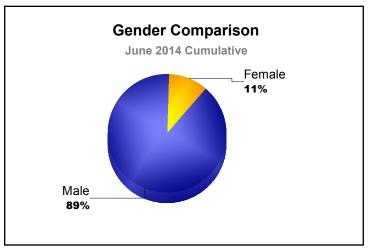
As of June 2014 Cumulative

Year	New Clubs	Dropped Clubs	Gain/ Loss Clubs	New Members	Charter Members	Reinstate Members	Transfer Members	Total Member Added	Total Members Dropped	Gain/ Loss Members
2009-2010	0	0	0	42	0	6	1	49	-42	7
2010-2011	0	0	0	24	0	9	0	33	-43	-10
2011-2012	0	0	0	17	0	1	0	18	-62	-44
2012-2013	0	-1	-1	11	0	1	0	12	-37	-25
2013-2014	0	0	0	20	0	0	1	21	-37	-16
Average	0	0	0	23	0	3	0	27	-44	-18



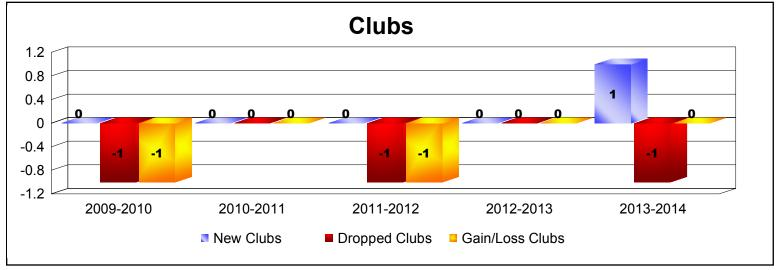


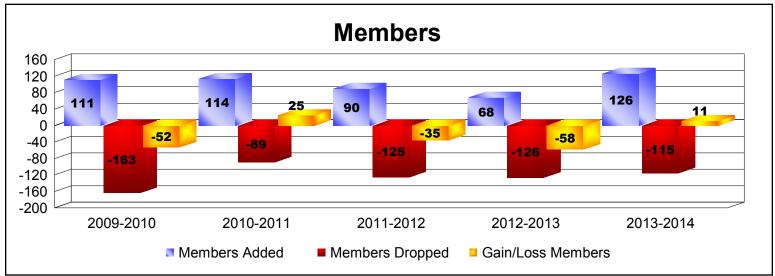


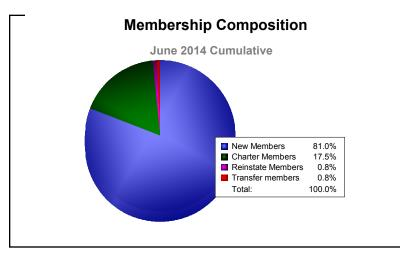


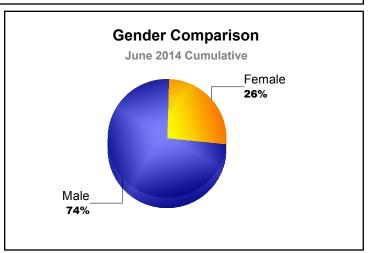
MBR0065 Page 1 of 2 9/2/2014 12:28:39PM

Year	New Clubs	Dropped Clubs	Gain/ Loss Clubs	New Members	Charter Members	Reinstate Members	Transfer Members	Total Member Added	Total Members Dropped	Gain/ Loss Members
2009-2010	0	-1	-1	101	0	5	5	111	-163	-52
2010-2011	0	0	0	101	0	7	6	114	-89	25
2011-2012	0	-1	-1	74	0	5	11	90	-125	-35
2012-2013	0	0	0	65	0	1	2	68	-126	-58
2013-2014	1	-1	0	102	22	1	1	126	-115	11
Average	0	-1	0	89	4	4	5	102	-124	-22









MBR0065 Page 2 of 2 9/2/2014 12:28:39PM